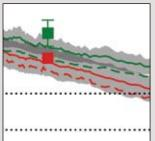
or collective redistribution of any portion of this article by photocopy machine, reposting, or other means is permitted only with the approval of The Oceanography Society. Send all correspondence to: inf@tos.org or The Oceanography Society, PO Box 1931, Rockville, MD 20849-1931, USA This article has been published in Oceanography, Volume 22, Number 4, a quarterly journal of The Oceanography Society. @ 2009 by The Oceanography Society. All rights reserved. Permission is granted to copy this article for use in teaching and research. Republication, systemmatic reproduction

BY JEAN-PIERRE GATTUSO, LINA HANSSON, $\text{AND THE EPOCA CONSORTIUM}^1$

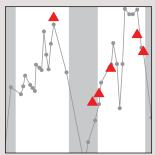
European Project on Ocean Acidification (EPOCA)

OBJECTIVES, PRODUCTS, AND SCIENTIFIC HIGHLIGHTS











ABSTRACT. The European Project on Ocean Acidification (EPOCA) is Europe's first large-scale research initiative devoted to studying the impacts and consequences of ocean acidification. More than 100 scientists from 27 institutes and nine countries bring their expertise to the project, resulting in a multidisciplinary and versatile consortium. The project is funded for four years (2008 to 2012) by the European Commission within its Seventh Framework Programme. This article describes EPOCA and explains its different aspects, objectives, and products. Following a general introduction, six boxes highlight outcomes, techniques, and scientific results from each of the project's core themes.

¹ Table 1 contains a complete list of EPOCA participants.

INTRODUCTION

Seawater carbonate chemistry is currently undergoing modifications at a rate of change that has not been observed throughout Earth history (Caldeira and Wickett, 2003). The world ocean absorbs anthropogenic carbon dioxide (CO₂) at a rate of approximately 24 million tons per day, provoking chemical perturbations that ultimately result in a reduction in pH and carbonate ion concentration. These reductions lead to a drop in calcium carbonate saturation state, making seawater less favorable to precipitation of calcareous shells and skeletons and more favorable to their dissolution.

Whereas the chemical consequences of ocean acidification are perfectly foreseeable, the potential responses of organisms and ecosystems to the phenomenon are still highly speculative, due to the scarce and sometimes conflicting data available. Throughout the very brief history of ocean acidification research, attention has often been devoted to the behavior of calcifying organisms in a high-CO₂ ocean, given their dependence on carbonate ions as building blocks for calcium carbonate structures such as shells and skeletons. Other processes such as nutrient uptake, reproduction, acid-base regulation, nitrogen fixation, and primary production are also likely to be affected, positively or negatively, by the decline in pH and the increase in CO₂.

Ocean acidification has for many years stood in the shadow of its "big brother," climate change; both originate from the same cause: the release of CO_2 into the atmosphere by human activities.

The effects of ocean acidification might be as dramatic as those of global warming, providing another reason to drastically cut CO_2 emissions. Emerging projects in Europe and the United States show the increased concern that ocean acidification currently generates. The scientific results, or rather the lack thereof, are a cause for worry, and more research is needed to fill the gaps in our understanding of ocean acidification and its impacts on marine flora and fauna.

Several recent developments, including the Monaco declaration released on January 29, 2009, in which 155 scientists urge policymakers to take immediate action, as well as the decision of the US Environmental Protection Agency to classify CO_2 as a pollutant, add to the increased attention presently focused on this relatively young research field.

The European Project on Ocean Acidification (EPOCA) is Europe's answer to increasing concern about an ocean rich in CO_2 . EPOCA was launched in May 2008 with the overall goal of furthering our understanding of the biological, ecological, biogeochemical, and societal implications of ocean acidification. The project brings together over 100 scientists from 27 institutes and nine European countries (Table 1).

OBJECTIVES

With the goal of advancing our current knowledge of ocean acidification and its implications, EPOCA's research efforts are organized around four core themes.

Theme 1: Changes in Ocean Chemistry and Biogeography

What are the past and present fluctuations in carbonate chemistry and biogeography of marine key species? An important part of EPOCA focuses on such spatial and temporal variations. EPOCA scientists study past variability in ocean chemistry via paleoreconstruction methods that draw on archives such as those devoted to cold-water corals and foraminifera (see Box 1). Continuous sampling and measurements at timeseries stations and along transects, mostly in northern latitudes such as the Arctic Ocean and the North Atlantic, constitute the observational component of EPOCA.

Theme 2: Biological Responses

How will marine organisms and ecosystems react in response to ocean acidification? EPOCA's largest research theme is devoted to the impacts of ocean acidification on marine biota, from planktonic species to higher trophic levels.

Laboratory and mesocosm CO₂ perturbation experiments, combined with experimental approaches ranging from molecular to ecosystem scale, are used to study key organisms and physiological processes in an attempt to quantify the biological response and assess acclimation and adaptation possibilities.

Theme 3: Biogeochemical Impacts and Feedbacks

To what extent will ocean acidification alter ocean carbonate chemistry, biogeochemistry, and marine ecosystems over the next 200 years, and what feedbacks will these changes generate to the climate system? Results from Themes 1 and 2 are incorporated into biogeochemical, sediment, and coupled ocean-climate models to project future variability in carbonate chemistry, responses to ocean acidification from the Earth system, and feedbacks. Special attention is paid to the potential feedbacks of the changes in the carbon, nitrogen, sulfur, and iron cycles.

Theme 4: Synthesis, Dissemination, and Outreach

What conclusions can be drawn from combining the results from Themes 1, 2, and 3? Uncertainties, risks, and potentially critical thresholds or "tipping points"2 associated with ocean acidification are communicated to policymakers and the general public in a comprehensible format and language. The EPOCA strategy aims to contribute high-quality science directly to expert groups and committees through the formation of the EPOCA Reference User Group (RUG) of stakeholders. RUG advises EPOCA on the format and the nature of key messages arising from the project and on the dissemination procedures.

Information exchange among the different themes moves in both directions (Figure 1). For example, Theme 3 exploits information from Themes 1 and 2 to predict future changes in ocean biogeochemistry and ecosystems, but results from Theme 3 are also used by Themes 1 and 2 to provide critical information on the expected temporal and spatial changes in ocean acidification and thus enable meaningful experimental designs.

Table 1. List of EPOCA partner institutions with their acronyms and countries

Partner	
Number	Partner
1	National Center for Scientific Research (CNRS, France)
1.1	Laboratoire d'Océanographie de Villefranche (LOV, France)
1.2	Centre Européen de Recherche et d'Enseignement des Géosciences de l'Environnement (CEREGE, France)
1.3	Station Biologique de Roscoff (SBR, France)
2	University of Bergen (UiB, Norway)
3	Leibniz-Institute of Marine Sciences at Kiel University (IFM-GEOMAR, Germany)
4	Natural Environment Research Council (NERC, UK)
5	Alfred Wegener Institute for Polar and Marine Research (AWI, Germany)
6	The Chancellor, Masters and Scholars of the University of Cambridge of the Old Schools (UCAM, UK)
7	French Atomic Energy Commission, Laboratoire des Sciences du Climat et l'Environnement (CEA, LSCE, France)
8	Plymouth Marine Laboratory (PML, UK)
9	Scottish Association for Marine Science (SAMS, UK)
10	Max Planck Society for the Advancement of Science (MPG, Germany)
11	Marine Biological Association (MBA, UK)
12	University of Gothenburg (UGOT, Sweden)
13	Royal Netherlands Institute for Sea Research (NIOZ, The Netherlands)
14	University of Utrecht (UU, The Netherlands)
15	Royal Netherlands Academy of Arts and Sciences (KNAW, The Netherlands)
16	Sir Alister Hardy Foundation for Ocean Science (SAHFOS, UK)
17	GKSS Research Centre (GKSS, Germany)
18	University of Bern (Ubern, Switzerland)
19	Université Libre de Bruxelles (ULB, Belgium)
20	Philippe Saugier International Educational Projects (PSIEP, France)
21	VU University (VUA, The Netherlands)
22	Swiss Federal Institute of Technology Zurich (ETH ZURICH, Switzerland)
23	Hafrannsóknastofnunin - Marine Research Institute (HAFRO-MRI, Iceland)
24	University of Southampton (SOTON-SOES, UK)
25	University of Plymouth (UoP, UK)
26	Intergovernmental Oceanographic Commission of UNESCO (IOC-UNESCO)
27	University of Bristol (UNIVBRIS, UK)

Jean-Pierre Gattuso (gattuso@obs-vlfr.fr) is Research Professor and Scientific Coordinator, European Project on Ocean Acidification (EPOCA), Laboratoire d'Océanographie, CNRS-Université Pierre et Marie Curie-Paris 6, Villefranche-sur-mer, France. Lina Hansson is Project Manager, EPOCA, Laboratoire d'Océanographie, CNRS-Université Pierre et Marie Curie-Paris 6, Villefranche-sur-mer, France.

² A tipping point is the critical threshold in an evolving situation that, when crossed, leads to a new and irreversible state.

BOX 1. PAST CHANGES IN OCEAN pH

By Jelle Bijma and Harry Elderfield

Determining how past changes in ocean acidity have affected species and ecosystems provides an important framework for assessing ocean acidification. For example, have historical changes in carbonate ion concentration and pH since industrialization already had discernible impacts on the calcification of marine organisms? On longer time scales, can we use information such as glacial to interglacial changes in atmospheric CO₂ to examine whether marine calcifying organisms have responded to such changes? A reliable proxy for past ocean pH is required to answer such questions. Such a proxy is based on the seawater speciation of boron.

Boron (B), a conservative element in seawater, exists primarily as a mixture of two species: boric acid (B(OH)₃) and borate (B(OH)₄), with the percentages of each dependent on pH (Figure B1a). Boron has two isotopes, ¹¹B and ¹⁰B, and the isotopic composition (δ^{11} B, normalized to a standard) of the two boron species in seawater is also controlled by pH (Figure B1b). The B isotopic composition of marine biogenic carbonates reflects the isotopic composition of the B(OH) - species at the pH at which they were formed (Figure B1b). This observation suggests that only the borate species is incorporated from seawater into CaCO₃. Hence, if pH determines the isotopic composition of borate and if it is the only species incorporated into calcium carbonates (Figure B1b.), then both the $\delta^{11}\text{B}$ and the B content of the carbonates can be used to reconstruct pH.

A proof-of-concept study (Yu et al., 2007) compared estimates of pH, using the B isotope and content approaches, with atmospheric CO₂ from ice core data over four glacial-interglacial cycles. Results (Figure B2) are very promising and provide the basis for applications to investigate past periods of ocean acidification.

Jelle Bijma (jelle.bijma@awi.de) is Senior Scientist, Alfred-Wegener Institute for Polar and Marine Research, Bremerhaven, Germany. Harry Elderfield (he101@esc. cam.ac.uk) is Professor, Department of Earth Sciences, University of Cambridge, Cambridge, UK.

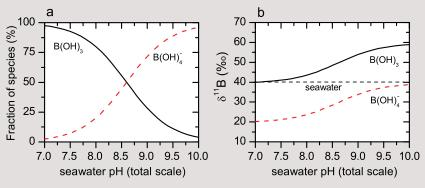


Figure B1. (a) Calculated relative percentages for the two aqueous species of boron, boric acid $(B(OH)_3)$, and borate $(B(OH)_4^-)$ plotted against seawater pH. (b) Boron isotopic composition of the two species, assuming a fractionation factor (the ratio of the heavy isotope [^{11}B] to that of the light isotope [^{10}B]) of 0.981. The boron isotopic composition of seawater is 39.6 per mil (this is the parts per thousand deviation of the $^{11}B/^{10}B$ ratio from a standard).

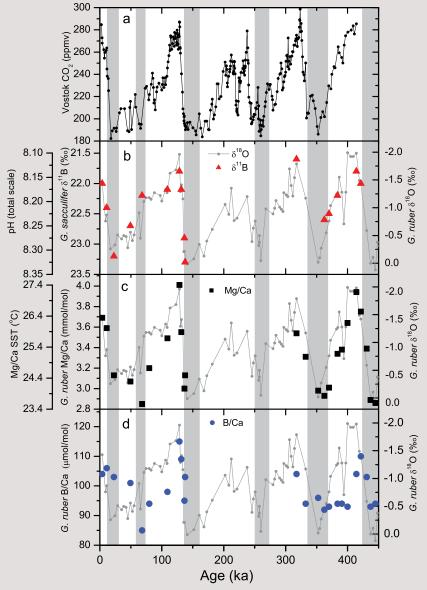


Figure B2. Paleoclimate records for the past 450 kyr (Yu et al., 2007). (a) Atmospheric CO_2 from Vostok ice core and records from an Atlantic Ocean sediment core showing oxygen isotope composition of foraminifera and (b) B isotopes, (c) Mg/Ca, and (d) B/Ca of foraminifera.

CROSSCUTTING ACTIVITIES Data Management

The EPOCA Data Management team collects, quality controls, and archives data to facilitate a consistent information exchange. Two major types of data are handled: (1) direct measurements from Themes 1 and 2 (e.g., proxy data, water column data, and data from process studies, mesocosms, and laboratory experiments) and (2) model outputs from Themes 2 and 3 (e.g., fourdimensional velocity and tracer fields, material fluxes, various biogeochemical and ecological parameter estimates). The EPOCA database is available at: http://www.epoca-project.eu/index. php/What-do-we-do/Science/Data/ Data-search.html.

Training and Education

In order to share recent findings on ocean acidification with early career scientists, set the stage for future research, and facilitate collaboration among disciplines, EPOCA has designed a series of training activities. EPOCA, the European project CARBOOCEAN, and the International Oceanographic Commission of UNESCO (IOC-UNESCO) organized a training workshop on the fundamentals of carbon biogeochemistry that brought together nearly 50 participants in Bergen in early February 2009. A workshop on the basics of paleoreconstruction methods used in ocean acidification research took place in Cambridge in September 2009. EPOCA also cosponsored, with the US Ocean and Carbon Biogeochemistry (OCB) program, a training course that took place in Woods Hole in November

2009. Other training workshops for PhD students and postdocs are planned; the next one, in Kiel in March 2010, will consider CO₂ perturbation experiments. The workshops are open to non-EPOCA scientists whenever possible.

PhD students and postdocs are also invited to get involved in EPOCA school projects to increase their skill in communicating with nonscientific audiences. Although global warming and climate change are well-known concepts among young people, ocean acidification is new to most of them, and an important aspect of EPOCA is to share knowledge of ocean acidification with schools.

EPOCA has joined the CarboSchools initiative, which implements educational projects with strong scientist–teacher–pupil interaction. For more information, see http://www.carboschools.org.

Scientific Dissemination and Outreach

EPOCA is in active contact with policy-makers, business leaders, non-EPOCA scientists, and the general public to inform them about project findings. Several tools, such as the EPOCA Web site (http://epoca-project.eu), leaflets, and a blog (oceanacidification. wordpress.com) dedicated to ocean acidification, are used to share results from the project and research on ocean acidification in general. EPOCA uses another important communication channel, RUG, to get out the message on ocean acidification to a broader audience.

European Project on OCean Acidification RU

Better prediction of ocean acidification and its consequences

T1
Changes in chemistry/
biogeography
(Temporal and spatial changes in ocean acidification)

T4
Tipping points

Biogeochemical modelling

(Better understanding of carbon cycle in coupled ocean-climate models)

Figure 1. The four themes of EPOCA and their interaction.

International Collaboration

EPOCA cooperates with international partners on ocean acidification. In particular, its International Scientific

Advisory Panel, which includes members from the United States and Korea, and one of the

EPOCA partners (the intergovernmental organization IOC-UNESCO) ensure that ocean acidification research being carried out through EPOCA is coordinated with the research activities of non-EU scientists.

EPOCA Svalbard Campaigns 2009 and 2010

EPOCA focuses on areas where ocean acidification is expected to strike first, such as the Arctic Ocean and the North

BOX 2. EUROPEAN TIME SERIES OF CALCAREOUS ORGANISMS AND CARBONATE CHEMISTRY

By Peter Burkill, Toby Tyrrell, and Martin Edwards

Temperature, light, and nutrients are normally considered key variables in structuring marine ecosystems. However, changes in ambient CO_2 levels in the atmosphere and the surface ocean will also influence plankton. Rising CO_2 is causing the ocean's acidity to increase. Ocean acidification is likely to affect the process of calcification, and calcified plankton such as coccolithophores, foraminifera, and pelagic mollusks may be particularly vulnerable. Quite apart from the impact on the organisms themselves, any changes in the calcified taxa may change the ocean's ability to act as a global carbon sink and may thus act as a feedback to the rate and scale of climate warming.

Despite such concepts, data from the Continuous Plankton Recorder (CPR) survey of the North Atlantic suggest that certain calcareous taxa are actually increasing in abundance, a trend associated with climate shifts in Northern Hemisphere temperature. As an example, planktonic foraminifera are increasing in abundance across the North Atlantic (Figure B3). However, observations from the Southern Ocean suggest that modern shell weights of foraminifera have decreased compared with much older sediment core records, with acidification being implicated as the driver (Moy et al., 2009). It is not yet known how much of an effect acidification will have on the biology of the ocean in the twenty-first century, whether climate warming or acidification will have the greatest impact, and whether or not species will be able to cope with the effects of acidification through adaptation. The CPR survey is providing a critical baseline (both in space and time) and is currently monitoring these vulnerable organisms in case they begin to show negative effects due to acidification in the future.

European groups have already undertaken much work on monitoring pCO₂ in surface seawater, calculating variation through time in net CO₂ fluxes into the ocean, in particular across the North Atlantic Ocean (e.g., Schuster and Watson, 2007). An eight-year time series of pH at the ESTOC (European Station for Time Series in the Ocean) site on the eastern side of the North Atlantic subtropical gyre has been important in demonstrating the reality of ocean acidification (Santana-Casiano et al., 2007), as have 24 years of measurements near Iceland (Olafsson et al., 2009). Other work has measured two or more parameters of the carbonate system on a repeated basis, allowing calculation of the whole carbonate system, including carbonate ion and CaCO₃ saturation states. Such work has yielded an improved understanding of the seasonal cycles of carbonate parameters; for instance, repeat sampling at Ocean Weather Station M in the Norwegian Sea, combined with modeling, reveals that biology strongly drives the seasonal cycles of carbonate ion and saturation

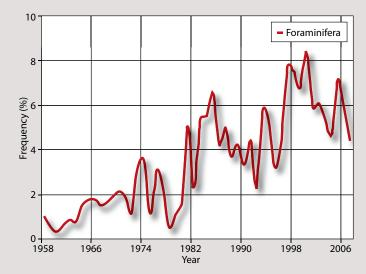


Figure B3. Percent frequency of foraminifera recorded on Continuous Plankton Recorder (CPR) survey samples. Pelagic foraminifera have become more common in the past 50 years in the North Atlantic, according to this study. Data provided by Sir Alister Hardy Foundation for Ocean Science

 (Ω) at this location, and that it drives them to higher values in summer than in winter (Findlay et al., 2008), leading to the prediction that the first occurrence of undersaturation $(\Omega < 1)$ at different locations will take place in winter. Monitoring of seawater carbonate chemistry has also revealed considerable year-to-year variations in the surface carbonate chemistry of the North Atlantic (Corbière et al., 2007), as well as naturally low CaCO $_3$ saturation states $(\Omega \le 1)$ in wintertime in the Baltic Sea (Tyrrell et al., 2008).

Ongoing work aims to improve our knowledge of geographical and temporal variations in carbonate chemistry in European seas and adjacent oceans, and there are continuing measurements of the progression of ocean acidification at different locations. Further insights will come from simultaneous monitoring of both carbonate chemistry and calcareous organisms on the same platforms.

Peter Burkill (phb@sahfos.ac.uk) is Director, Sir Alister Hardy Foundation for Ocean Science, Plymouth, UK. Martin Edwards is Deputy Director, Sir Alister Hardy Foundation for Ocean Science, Plymouth, UK. Toby Tyrrell is Reader in Earth System Science, National Oceanography Centre, Southampton, UK.

BOX 3. OCEAN ACIDIFICATION EFFECTS ON KEY ECOLOGICAL INTERACTIONS AMONG SPECIES

By Steve Widdicombe

Ocean acidification has the potential to affect marine organisms in a variety of ways, from the movement of material within individual cells to the structure and function of whole communities (Widdicombe and Spicer, 2008). So far, many of the laboratory-based experiments conducted have focused on the responses of important physiological processes to increasing levels of CO2, for example, calcification (e.g., Gazeau et al., 2007; Comeau et al., 2009), acid-base balance (e.g., Miles et al., 2007; Spicer et al., 2007), metabolic rate (e.g., Gutowska et al., 2008), protein synthesis (e.g., Michaelidis et al., 2005), and immune system function (e.g., Bibby et al., 2008). These extremely successful studies have already provided huge insight into the underlying mechanisms that dictate an individual organism's response to acidification. This understanding will be further advanced by the continuation of such experiments within the EPOCA program, with particular attention paid to the interaction between ocean acidification and other environmental stressors, such as increasing temperature.

The continuation of such studies is important because the physiological responses of individuals to specific environmental drivers will determine which organisms have the potential to tolerate changing conditions, and will ultimately restrain the pool of potentially available species from which communities will be assembled. However, the actual composition and diversity of any resulting community will be controlled largely by the many biological interactions (e.g., competition, predation, facilitation) that occur among individuals and species in the natural environment. Consequently, species that are shown to



Figure B4. The predatory green shore crab *Carcinus meanus* with its prey, the periwinkle *Littorina littorea*. Photo courtesy of Sarah Dashfield, Plymouth Marine Laboratory

be susceptible to ocean acidification in laboratory studies can actually appear to benefit from exposure to low pH when the exposure takes place in a multispecies environment (e.g., Wootton et al., 2008). Caution must therefore be taken when scaling up the results of tightly controlled, single-species experiments to predict the large-scale changes in composition and diversity of natural communities likely to result from ocean acidification. Unfortunately, mesocosm and field studies that look specifically at the responses of intact samples of a natural community or target biological interactions between organisms are currently few and far between.

To highlight the importance of mesocosm studies and demonstrate the extent to which ocean acidification can affect key biological interactions, we discuss a recent study that examined the impact of elevated levels of CO₂ on the relationship between a marine predator and its prey (Bibby et al., 2007). The intertidal periwinkle *Littorina littorea* is a common inhabitant of temperate rocky shores where it is heavily preyed upon by the green shore crab *Carcinus meanus* (Figure B4). As a way to reduce its vulnerability to predation, *L. littorea* can actively thicken its shell when it detects the chemicals naturally excreted by the crabs. Consequently, if the snails are living in an environment full of predators, they can reinforce their calcified defenses. Such induced defenses are common in marine organisms and allow prey species to vary their defensive structures and behaviors, depending on the level of predation risk in their environment (Tollrian and Harvell, 1999).

Bibby et al. (2007) demonstrate that under mesocosm conditions, *L. littorea* exhibited a normal induced defense response, and snails exposed for 15 days to the crab chemicals produced shells that were 30% thicker than those that were not exposed to the chemical cue. However, this response was disrupted at reduced levels of seawater pH, and no shell thickening was observed. This lack of induced response was accompanied by a marked depression in metabolic rate (hypometabolism) only under the joint stress of high predation risk and reduced pH. However, snails in this experiment apparently compensated for a lack of morphological defense by increasing their avoidance behavior, which, in turn, could affect their interactions with other organisms, including reducing the amount of time they spend feeding. These initial findings highlight the necessity of future studies that explicitly explore the impact of ocean acidification on the key biological interactions that bind ecosystems together.

Steve Widdicombe (swi@pml.ac.uk) is Theme Leader for Coastal and Shelf Processes, Plymouth Marine Laboratory, Plymouth, UK.

BOX 4. EXPERIMENTAL APPROACHES IN OCEAN ACIDIFICATION RESEARCH

By Ulf Riebesell

Progress in our ability to make reliable predictions of the impacts of ocean acidification on marine biota critically depends on our capability to conduct experiments that cover the relevant temporal and spatial scales. One of the greatest challenges in this context will be scaling up biotic responses at the cellular and organismal level to the ecosystem level, and their parameterization in regional ecosystem and global biogeochemical models. EPOCA employs a suite of experimental approaches to assess marine biota's ocean acidification sensitivities, ranging from single species culture experiments to field surveys of the distribution of potentially sensitive taxa in relation to seawater carbonate chemistry (Figure B5). Each of these approaches has its distinct strengths and weaknesses. Bottle and microcosm experiments allow for high replication of multiple CO₂/pH treatments under well-controlled experimental conditions, thereby yielding high statistical power. However, they typically lack genetic and species diversity, competitive interaction, and the trophic complexity of natural systems, which complicates extrapolation of results to the real world. Field observations, on the other hand, cover the full range of biological interactions and environmental complexities, but they generally provide only a snapshot in time, with little or no information on the history of the observed biota and environmental conditions prior to sampling. The interpretation of field data in terms of dose/response relationships is often obscured by multiple environmental factors simultaneously varying in time and space and by the lack of replication.

Mesocosms, experimental enclosures that are designed to approximate natural conditions and that allow manipulation of environmental factors, provide a powerful tool to link small-scale single species laboratory experiments with observational and correlative approaches applied in field surveys. A mesocosm study has an advantage over standard laboratory tests in that it maintains a natural community under close to natural, self-sustaining conditions, taking into account relevant aspects of natural systems such as indirect effects, biological compensation and recovery, and ecosystem resilience. Replicate enclosed populations can be experimentally manipulated and the same populations can be sampled repeatedly over time. Further advantages of flexible-wall, in situ enclosures are that a large volume of water and most of its associated organisms can be captured with minimal disturbance. The mesocosm approach is therefore often considered the experimental ecosystem closest to the real world, without losing the advantage of reliable reference conditions and replication. To improve understanding of the underlying mechanisms of observed responses, which are often difficult to infer from mesocosm results, and to facilitate scaling up mesocosm




Figure B5. Experimental approaches with indication of their respective strengths and weaknesses. Photographs at top show phytoplankton bottle experiments in a culture chamber (left, courtesy of Kai Schulz, IFM-GEOMAR), cold-water corals in experimental aquaria (center left, courtesy of Armin Form, IFM-GEOMAR), an offshore mesocosm experiment in the Baltic Sea in spring 2009 (center right, Ulf Riebesell, IFM-GEOMAR), and a natural CO₂ venting site off Naples in the Mediterranean Sea (right, R. Rodolfo-Metalpa, reprinted with permission from Macmillan Publishers Ltd., Riebesell, 2008, *Nature*).

results, large-scale enclosure experiments should be closely integrated with well-controlled laboratory experiments and modeling of ecosystem responses.

Taking advantage of a recently developed mobile, flexible wall mesocosm system, EPOCA will conduct a joint mesocosm CO₂ perturbation experiment in the high Arctic, involving marine and atmospheric chemists, molecular and cell biologists, marine ecologists, and biogeochemists. A total of nine mesocosm units 2 m in diameter and 15-m deep, each containing approximately 45,000 liters of water, will be deployed in Kongsfjord off Ny-Ålesund on Svalbard. The carbonate chemistry of the enclosed water will initially be manipulated to cover a range of pCO₂ levels from pre-industrial to projected year 2100 values (and possibly beyond) and will be allowed to float freely during the course of the experiment to mimic variations naturally occurring due to biological activity. The high level of scientific integration and cross-disciplinary collaboration of this study is expected to generate a comprehensive data set that lends itself to analyses of community-level ocean acidification sensitivities and ecosystem/biogeochemical model parameterizations.

Ulf Riebesell (uriebesell@ifm-geomar.de) is Professor of Marine Biogeochemistry and Head, Biological Oceanography, Leibniz Institute of Marine Sciences (IFM-GEOMAR), Kiel, Germany.

BOX 5. MODELING OCEAN ACIDIFICATION IN THE ARCTIC OCEAN

By Marco Steinacher, Fortunat Joos, and Thomas L. Frölicher

Ocean acidification in the Arctic is an important research focus in EPOCA. Oceanographic measurements demonstrate that Arctic surface water is already close to undersaturation with respect to aragonite (Jutterström and Anderson, 2005), and that undersaturation is imminent as fossil fuel carbon emissions continue to rise. Climate change is projected to amplify ocean acidification in the Arctic. Ocean acidification from business-as-usual, twenty-first century emissions is irreversible on human time scales.

Model results from nine modeling groups will become available within EPOCA to assess biogeochemical and ecosystem consequences of ocean acidification in the Arctic and in other regions of the world in a comprehensive analysis. EPOCA researchers will employ the full hierarchy of models from cost-efficient Earth System Models of Intermediate Complexity (EMICs), through high-resolution regional models, to state-of-the-art global coupled

climate-biogeochemical models.

As an example, we briefly discuss results obtained with the NCAR Climate System Model forced with rising carbon emissions for the two Intergovernmental Panel on Climate Change business-as-usual emission scenarios (A2 and B1) until 2100 (Steinacher et al., 2009). The NCAR Climate System Model is a global climate model with fully coupled atmosphere, ocean, land, and sea-ice components, and it includes an interactive global carbon cycle. Here, the carbonate ion concentration $[CO_3^-]$ and the related saturation state for aragonite are used as indicators.

Undersaturation in the Arctic Ocean is imminent—expected to begin within the next decade for both scenarios (Figure B6). By the time atmospheric CO_2 exceeds 490 ppm (2040 in A2, 2050 in B1), more than half of the Arctic is projected to be undersaturated at the surface (annual mean). By the end of the twenty-first century and

for the A2 case, undersaturation in the Arctic Ocean also occurs with respect to calcite.

The main reasons for the vulnerability of the Arctic Ocean are (1) its naturally low saturation state, as documented by several oceanographic cruises, and (2) Arctic climate change amplifies acidification, in contrast to other regions like the Southern Ocean, where climate change has almost no effect in our simulations. Amplified climate change in the Arctic leads to a reduction in sea ice cover and surface freshening through ice melting, altered precipitation and evaporation, and river input. The dilution of surface waters alters the CO₂ partial pressure, which in combination with an increase in ice-free area, enhances the uptake of anthropogenic CO₂ through gas exchange by about 40%. Further, freshwater input decreases [CO₃²] by dilution, whereas increased export of excess carbon out of the upper ocean and enhanced marine productivity counteract the reduction in [CO₃²⁻]. Our study does not

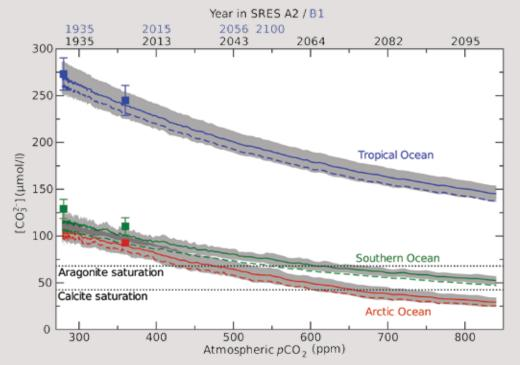


Figure B6. Projected surface water carbonate ion concentration versus projected atmospheric CO₂ (lower x-axis) and time (upper x-axis) for low (SRES B1) and high (SRES A2), business-as-usual emission scenarios. The figure shows modeled annual mean (solid line) and lowest monthly (dashed) concentrations averaged over the Arctic Ocean (red), the Southern Ocean (green), and the tropical ocean (blue), and spatial variability of annual mean concentrations within each region (shading, ± one standard deviation). Squares indicate observation-based estimates for the Southern Ocean and tropics (Global Ocean Data Analysis Project and World Ocean Atlas 2001 [http://www.nodc.noaa.gov/OC5/WOA01/pr_woa01.html], annual mean), and for summer conditions in the Arctic Ocean (CARINA [CARbon dioxide IN the Atlantic Ocean] database; http://cdiac.ornl.gov/oceans/datmet.html), with "error bars" indicating the spatial variability. Model results are from the NCAR CSM1.4-carbon model.

account for changes in riverine carbon fluxes. Considering all effects, the decrease in surface $[CO_3^{2-}]$ in the Arctic Ocean is 34% higher than it would be without climate change in our model.

In contrast to other regions where the $[CO_3^{2-}]$ decrease is basically a function of increasing atmospheric CO_2 , the simulation of ocean acidification in the Arctic additionally relies on the model's ability to project climate change realistically. Major uncertainties are the magnitude and timing of sea ice cover reduction and changes in the freshwater balance. The simulated present-day ice cover in the NCAR model is larger than observed, and the projected reduction is moderate compared to other models. Considering the relatively low climate sensitivity of the model and recent projections of rapid summer sea ice decline, it is likely that the projected decrease in Arctic saturation represents a lower limit for a given scenario. Results from the EPOCA model suite will provide a more robust quantification of these effects.

Simulations in which emissions of carbon and other forcing agents are hypothetically stopped in years 2100 or 2000 allow us to investigate the legacy effects of historical and twenty-first century emissions. Undersaturation with respect to aragonite and calcite remains widespread in the Arctic for centuries even after cutting emissions in 2100 (recent work of authors Frölicher and Joos).

For the near future, it will be crucial that experimental scientists (see, e.g., Boxes 3 and 4) and modelers work hand in hand to improve understanding of how human carbon emissions affect the biogeochemical state of the ocean and how these changes affect the functioning and services provided by marine ecosystems. EPOCA's results will be needed to provide further guidance on emission reduction targets. Considering the precautionary principle mentioned in the United Nations Framework Convention on Climate Change, our subjective assessment is that atmospheric CO₂ should not exceed 450 ppm in order to avoid the risk of large-scale disruption to marine ecosystems.

Marco Steinacher (steinacher@climate.unibe.ch) is PhD Candidate, Division of Climate and Environmental Physics of the Physics Institute, and the Oeschger Centre for Climate Change Research, University of Bern, Switzerland. Fortunat Joos is Professor, Division of Climate and Environmental Physics of the Physics Institute, and the Oeschger Centre for Climate Change Research, University of Bern, Switzerland. Thomas L. Frölicher is Postdoctoral Research Fellow, Division of Climate and Environmental Physics of the Physics Institute, and the Oeschger Centre for Climate Change Research, University of Bern, Switzerland.

Atlantic, where water temperatures are low, promoting CO₂ dissolution and driving seawater toward undersaturation of calcium carbonate. Put simply, undersaturation will not only render calcification more difficult but may also lead to corrosion of existing shells and skeletons.

Fifteen EPOCA scientists recently returned from the first large-scale field experiment of the project—a five-weeklong campaign in Svalbard aimed at investigating the impact of ocean acidification on Arctic benthic organisms such as echinoderms, mollusks, crustaceans, and calcareous algae. The organisms were exposed to different levels of pCO_2 using indoor mesocosm setups. In 2010, about 40 EPOCA scientists will return to Svalbard to study pelagic communities using offshore mesocosm facilities (see Box 4).

Guide to Best Practices in Ocean Acidification Research and Data Reporting

Standardized data protocols and reporting are crucial for meaningful comparisons and collaboration within the ocean acidification field. Together with IOC-UNESCO, and with funding support from the Scientific Council on Oceanic Research (SCOR), the US Ocean Carbon Biogeochemistry program, and the Kiel Excellence Cluster The Future Ocean, EPOCA organized an international workshop on Best Practices for Ocean Acidification Research that met in Kiel during November 2008. The meeting brought together around 40 scientists with expertise in different areas of ocean acidification research; the agenda covered seawater carbonate chemistry, experimental design of perturbation experiments, and measurements of

BOX 6. EPOCA OUTREACH ACTIVITIES

By Carol Turley, Kelvin Boot, Kelly-Marie Davidson, Dan Laffoley, and Philippe Saugier

EPOCA uses a variety of techniques to ensure that concern about ocean acidification is getting through to key audiences. The students of Ridgeway School in Plymouth, UK, formulated an innovative approach to engaging young people. Working with EPOCA scientists, they produced a hard-hitting, animated film, *The Other CO₂ Problem*, starring characters from King Poseidon's kingdom beneath the sea (Figure B7). The entertaining film laments the fact that Doctorpus, Michelle Mussel, Derek the Diatom, and their friends are suffering as the ocean becomes more acidic; the film ends with Poseidon demanding that we terrestrials sort out the problem and stop pumping more CO₂ into the atmosphere to be absorbed by the sea.

The film has been previewed at two prestigious scientific meetings, first in Copenhagen in March 2009 where it was seen by more than 100 international scientists and policymakers attending the International Congress on Climate Change. Its second showing was at a meeting of the Royal Institution of Great Britain as part of a presentation by Carol Turley on ocean acidification. The film continues to attract media and press interest, including being featured in national TV news programs in the UK, particularly. The animation is available on the EPOCA Web site: http://www.epoca-project.eu/index. php/The-other-CO2-problem-animation.html. Among the ocean acidification science community, it has received many plaudits; for example, in an email to author Turley following a viewing of the film, Ove Hoegh-Guldberg, University of Queensland, co-author of the Royal Society report on ocean acidification, said, "Brilliant... This is one of the clearest communiques about the problems that the ocean faces from acidification. If only all of us scientists could be this clever at getting the message across! Well done, students of Ridgeway School!"

The film highlights the concern surrounding ocean acidification and now forms part of a suite of supporting materials, including an EPOCA brochure.

Once teachers and their pupils have become aware of ocean acidification through movies, Web sites, and written materials, EPOCA can help them gain a greater understanding of the problem through engagement with CarboSchools. CarboSchools encourages longerterm educational projects through teacher-scientist partnerships supported locally by nine European institutes, in addition to teachers and scientists working individually. In these partnerships with real scientists, young Europeans conduct experiments on the impact of excessive greenhouse gases on climate, learn about climate research, and consider how CO₂ emissions might be reduced. Scientists and teachers cooperate over several months to give young people practical research experience through real investigations. Toward the end of each project, the pupils are encouraged to inform the wider community about climate change by, for example, producing articles, contributing to exhibitions, and attending conferences. Examples of projects, a library of experiments, and methodological advice are available at http://www.carboschools.org.



Figure B7. Pupils from Ridgeway School, Plymouth, working on the ocean acidification animation.

The young generation is important, but so are those whose concern is the immediate management of the ocean and the wider environment. The Reference User Group (RUG) concept has proved to be a highly successful mechanism for ensuring the relevance, user-friendliness, and outreach of research. EPOCA RUG members are from agencies, government departments, business, industry, and nongovernmental organizations, and they work with project scientists in a two-way process. First, they advise on the types of data, analyses, and products that will be most useful to managers, policy advisors, decision makers, and politicians. Second, EPOCA RUG members advise on the format and nature of key messages arising from the research project. They also advise on dissemination procedures for the project to ensure that the results from the project are provided to all potential end users of the information and that feedback on key science developments reaches their own sector or parent organization during the lifetime of the project.

Carol Turley (ct@pml.ac.uk) is Senior Scientist, Plymouth Marine Laboratories, Plymouth, UK. Kelvin Boot is a science communicator, Plymouth Marine Laboratory, Plymouth, UK. Kelly-Marie Davidson is Press Officer, Plymouth Marine Laboratory, Plymouth, UK. Dan Laffoley is Vice Chair—Marine for IUCN's World Commission on Protected Areas (WCPA) and Marine Principal Specialist, Natural England, Peterborough, UK. Philippe Saugier is Educational Coordinator, CarboSchools, Max Planck Institute for Biogeochemistry, Jena, Germany.

CO₂-sensitive processes, as well as data reporting and usage.

The participants are in the process of producing a "Guide to Best Practices for Ocean Acidification Research and Data Reporting" to ensure proper collaboration and comparisons of results within the ocean acidification research community. The guide has been subject to a peer review as well as an open review prior to publication, which is expected in early 2010. For more information on the guides, see page 22 of this issue.

ACKNOWLEDGEMENTS

We would like to thank the EPOCA participants for their input and for creating a very stimulating working environment. We also thank Simone Alin as well as an anonymous referee for comments on an early draft of this paper. This work is a contribution to the European Project on Ocean Acidification (EPOCA), which received funding from the European Community's Seventh Framework Programme (FP7/2007-2013) under grant agreement no. 211384. The international programs **Integrated Marine Biogeochemistry** and Ecosystem Research (IMBER), Land-Ocean Interactions in the Coastal Zone (LOICZ), and Surface Ocean Lower Atmosphere Study (SOLAS) endorse EPOCA.

REFERENCES

- Bibby, R., P. Cleall-Harding, S. Rundle, S. Widdicombe, and J. Spicer. 2007. Ocean acidification disrupts induced defences in the intertidal gastropod *Littorina littorea*. *Biology Letters* 3:699–701.
- Bibby, R., S. Widdicombe, H. Parry, J.I. Spicer, and R. Pipe. 2008. Impact of ocean acidification on the immune response of the blue mussel *Mytilus edulis*. *Aquatic Biology* 2:67–74.
- Caldeira, K., and M.E. Wickett. 2003. Anthropogenic carbon and ocean pH. *Nature* 425(6956):365.

- Comeau, S., G. Gorsky, R. Jeffree, J.-L. Teyssié, and J.-P. Gattuso. 2009. Impact of ocean acidification on a key Arctic pelagic mollusc (*Limacina helicina*) *Biogeosciences* 6:1,877–1,882.
- Corbière, A., N. Metzl, G. Reverdin, C. Brunet, and A. Takahashi. 2007. Interannual and decadal variability of the oceanic carbon sink in the North Atlantic subpolar gyre. *Tellus Series B: Chemical* and Physical Meteorology 59:168–178.
- Findlay, H.S., T. Tyrrell, R.G.J Bellerby, A. Merico, and I. Skjelvan. 2008. Carbon and nutrient mixed layer dynamics in the Norwegian Sea. *Biogeosciences* 5:1,395–1,410.
- Gazeau, F., C. Quiblier, J. Jansen, J.-P. Gattuso, J. Middleburg, and C. Heip. 2007. Impact of elevated CO₂ on shellfish calcification. *Geophysical Research Letters* 34:1–15.
- Gutowska, M.-A., H.-O. Pörtner, and F. Melzner. 2008. Growth and calcification in the cephalopod Sepia officinalis under elevated seawater pCO₂. Marine Ecology Progress Series 373:303–309.
- Jutterström, S., and L.G. Anderson. 2005. The saturation of calcite and aragonite in the Arctic Ocean. *Marine Chemistry* 94:101–110.
- Michaelidis, B., C. Ouzounis, A. Paleras, and H.-O. Pörtner. 2005. Effects of long-term moderate hypercapnia on acid-base balance and growth rate in marine mussels *Mytilus galloprovincialis*. *Marine Ecology Progress Series* 293:109–118.
- Miles, H., S. Widdicombe, J.I. Spicer, and J. Hall-Spencer. 2007. Effects of anthropogenic seawater acidification on acid-based balance in the sea urchin *Psammechinus miliaris*. *Marine Pollution Bulletin* 54:89–96.
- Moy, A.D., W.R. Howard, S.G. Bray, and T.W. Trull. 2009. Reduced calcification in modern Southern Ocean planktonic foraminifera. *Nature Geoscience* 2:276–280.
- Olafsson, J., S.R. Olafsdottir, A. Benoit-Cattin, M. Danielsen, T.S. Arnarson, and T. Takahashi. 2009. Rate of Iceland Sea acidification from time series measurements. *Biogeosciences Discussions* 6:5,251–5,270.
- Riebesell, U. 2008. Climate change: Acid test for marine biodiversity. *Nature* 454:46–47, doi:10.1038/454046a.
- Santana-Casiano, J.M., M. Gonzalez-Davila, M.J. Rueda, O. Llinas, and E.F. Gonzalez-Davila. 2007. The interannual variability of oceanic CO₂ parameters in the Northeast Atlantic subtropical gyre at the ESTOC site. *Global Biogeochemical Cycles* 21:GB1015.
- Schuster, U., and A.J. Watson. 2007. A variable and decreasing sink for atmospheric CO₂ in the North Atlantic. *Journal of Geophysical Research* 112, C11006, doi:10.1029/2006JC003941.
- Spicer, J.I., A. Raffo, and S. Widdicombe. 2007. Influence of CO₂-related seawater acidification on extracellular acid-base balance in the velvet swimming crab *Necora puber. Marine Biology* 151:1,117–1,125.

- Steinacher, M., F. Joos, T.L. Frölicher, G.-K. Plattner, and S.C. Doney. 2009. Imminent ocean acidification in the Arctic projected with the NCAR global coupled carbon cycle-climate model. *Biogeosciences* 6:515–533.
- Tollrian, R., and C.D. Harvell. 1999. The Ecology and Evolution of Induced Defenses. Princeton University Press, Princeton, NJ. 383 pp.
- Tyrrell, T., B. Schneider, A. Charalampopoulou, and U. Riebesell. 2008. Coccolithophores and calcite saturation state in the Baltic and Black Seas. Biogeosciences 5:485–494.
- Widdicombe, S., and J.I. Spicer. 2008. Predicting the impact of ocean acidification on benthic biodiversity: What can physiology tell us? *Journal of Experimental Marine Biology and Ecology* 366:187–197.
- Wootton, J.T., C.A. Pfister, and J.D. Forester. 2008. Dynamic patterns and ecological impacts of declining ocean pH in a high-resolution multi-year dataset. Proceedings of the National Academy of Sciences of the United States of America 105(48):18,848 –18,853.
- Yu, J., H. Elderfield, and B. Hönisch. 2007. B/Ca in planktonic foraminifera as a proxy for surface seawater pH. *Paleoceanography* 22:PA2202.